ALPHA MANOR I 564 ALPHA DRIVE, PITTSBURGH, PA 15238




19338 B



Availability


Alpha Manor I 564 Alpha Drive, Pittsburgh, PA 15238

SF	9,963 SF office / flex suite • 7,850 SF Office • 2,113 SF Warehouse / Assembly Area
Layout Features	 Reception area 12 private offices along perimeter 3 conference rooms 1 full set of restrooms 1 kitchenette 1 refreshment station Copy/Print/Storage center Server room Open office space throughout remaining space Flex/light manufacturing space
Power	480v, 3Phase
HVAC	2 RTU's
Access	Two dock-high doors (8' x 10'), One grade-level door (10' x 8')
Celling Heights	15' 9" clear
Parking	Access to 28 spaces (2.73 spaces per 1,000 RSF) 13 spaces outside suite entrance





Dock Access and Parking





Floor Plan





Regional Amenities & Neighborhood

Food and Drink

Atria's, Jimmy Wan's Restaurant and Lounge, Tai Pei, Zoup, Alta Via, Mad Mex, Chipotle, Walnut Grill, Panera Bread, Ichiban Hibachi & Sushi Bar, Starbucks, Coffee Tree Roasters, Patron Mexican Grille, Cornerstone Restaurant & Bar, Caliente Pizza & Draft House, Bella Christie & Lil' Z's Sweet Boutique, Moondogs Pub, Baskin Robbins, Oakmont Bakery, Dancing Gnome Brewery, Hitchhiker Brewing & Tap Room

Lifestyle

A Place to Grow Learning Center, PetCo, Giant Eagle Market District, Evolutionary Fitness, Lauri Ann West Community Center, Supercuts, United States Postal Service, Guardian Self Storage, Mattress Firm, MedExpress

Financial

Huntington Bank, First National Bank, PNC Bank, S&T Bank, Dollar Bank, Wesbanco, Key Bank

Hospitality

Comfort Inn & Suites, Hampton Inn & Suites, Holiday Inn Express

Convenience/Gas


GetGo Gas Station and WetGo Car Wash, Rite Aid, BP, Sunoco, Dollar General

Big Box Retailers

Walmart, Ross Dress For Less, Bed, Bath & Beyond, TJ Maxx, Target

Entertainment

Waterworks Cinemas, Zone 28, Thrill Water Sports





GARY S. WILSON, SIOR PRINCIPAL gwilson@HannaLWE.com

MICHAEL CONNOR ASSOCIATE mconnor@HannaLWE.com

KRYSTA SYLVESTER ASSOCIATE ksylvester@HannaLWE.com



One PPG Place| Suite 1640 | Pittsburgh, PA 15222 P 412.261.2200 F 412.261.2075 HannaLWE.com